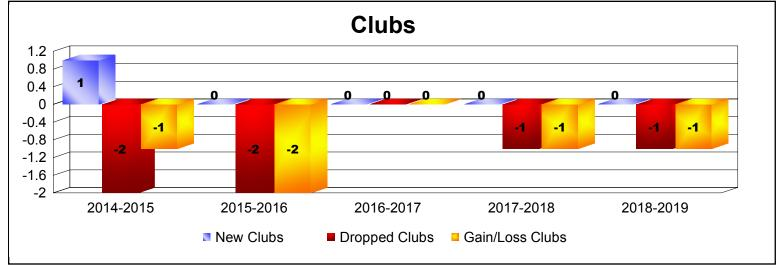
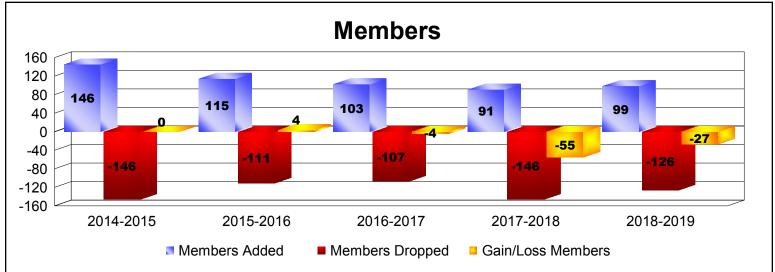
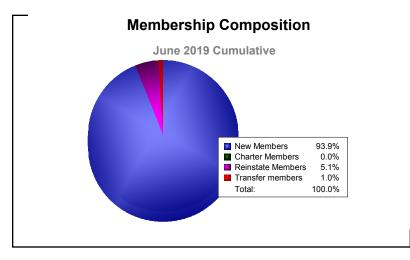
District 33 N

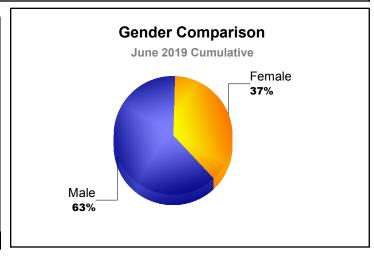
As of June 2019 Cumulative

Year	New Clubs	Dropped Clubs	Gain/ Loss Clubs	New Members	Charter Members	Reinstate Members	Transfer Members	Total Member Added	Total Members Dropped	Gain/ Loss Members
2014-2015	1	-2	-1	113	23	3	7	146	-146	0
2015-2016	0	-2	-2	94	7	4	10	115	-111	4
2016-2017	0	0	0	96	0	1	6	103	-107	-4
2017-2018	0	-1	-1	75	1	5	10	91	-146	-55
2018-2019	0	-1	-1	93	0	5	1	99	-126	-27
Average	0	-1	-1	94	6	4	7	111	-127	-16









MBR0065 Page 1 of 1 10/3/2019 3:07:21PM